#### **Choose a Colour**

With 70 colours to choose from the Aspire range is guaranteed to include the perfect choice for your new kitchen. Combined with the 40 style options what more could you ask for?


### High Gloss



#### Painted Oak Effect



#### Super Matt





Made to Measure



Glazed Doors Available



Angled Doors Available



Any Colour Any Style



Made in Britain

#### Uni-Colour



















Soft Cream

#### Wood Grain



African Walnut



Montana Oak



Autumn Plum

Natural Aida

Walnut



Natural Dijon

Walnut

Dark Oak



Odessa Oak



Opera Walnut





Santana Oak



Black



White

















Mali Wenge

Moldau Acacia





Sonoma Oak





Ash



Light Tiepolo

Walnut





Oak



Winchester Oak





Made to Measure



Glazed Doors Available



Angled Doors Available



Any Colour Any Style



Made in Britain



Bridgewater



Brockworth



Chardonnay



Chedburgh



Coniston



Cottage





Made to Measure



Glazed Doors Available



Angled Doors Available



Any Colour Any Style



Made in Britain













Grove

Henlow

Kendal

Keswick





Made to Measure



Glazed Doors Available



Angled Doors Available



Any Colour Any Style



Made in Britain













Oslo

Sahara

Scoop

Shaker

Twinline











































#### Inset

Make the ultimate style statement with an Aspire Inset handle door. Each door is available in any of the Aspire colour options on pages 6 - 7.







# Angled & Glazed Doors

All Aspire door styles are available as angled doors as well as with a variety of glazed door options finished in the glass types shown here. Ideal for creating a feature in any design; speak to your retailer for more information on the options available.



























Bronze

Clear

Frosted

Obscure

Silver

## Cornice



Round Bullnose



Traditional Cornice



Rounded Edged



Square Bullnose



Square Edged

### Pelmet



Round Bullnose



Traditional Pelmet



Rounded Edged



Square Bullnose



Square Edged

#### Accessories

All of our accessories are available in any colour from the Aspire range. Most of them are available in a variety of edge profile options and either made-to-measure or in a range of sizes, speak to your retailer for more information.



Niche Front Available made-to-measure.



Bridging Pelmet Available made-to-measure.



Headboard Available made-to-measure to match all styles.



Shelves
Available made-to-measure in a range of edge profiles.



Swivel Triple Mirror



Arched Triple Mirror



Square Triple Mirror Available in a range of edge profiles.



Rounded Pilaster Available in a range of heights.





Padded Stool



Round Wall Mirror Available in a range of sizes.



Traditional Stool



Rectangular Wall Mirror Available in a range of sizes.



Skirting Board Available in a range of edge profiles and heights up to 150mm.

Architrave Available in a range of edge profiles and widths up to 100mm.

# Painted Doors

Open up a whole world of design possibilities with Painted Doors. With a myriad of colours on offer the only limit is your imagination.

Our painted furniture doors open up a whole world of design possibilities, combining the flexibility of made-to-measure sizes with a choice of hundreds of paint colours creating the ultimate level of customisation. Painted doors are available made-to-measure with a choice of either 18 or 22mm thickness. Each range is available with options for angled doors, glazed doors and a range of mouldings & accessories.





Made to Measure



Glazed Doors

Available



Angled Doors Available



Made in Britain













Bridgewater

Brockworth

Chardonnay

Chedburgh

Coniston

Cottage

Our painted furniture doors open up a whole world of design possibilities, combining the flexibility of made-to-measure sizes with a choice of hundreds of paint colours creating the ultimate level of customisation. Painted doors are available made-to-measure with a choice of either 18 or 22mm thickness. Each range is available with options for angled doors, glazed doors and a range of mouldings & accessories.









Made to Measure

Glazed Doors Available

Angled Doors Available

Made in Britain













Grove

Henlow

Keswick

Madrid

Manhattan

Our painted furniture doors open up a whole world of design possibilities, combining the flexibility of made-to-measure sizes with a choice of hundreds of paint colours creating the ultimate level of customisation. Painted doors are available made-to-measure with a choice of either 18 or 22mm thickness. Each range is available with options for angled doors, glazed doors and a range of mouldings & accessories.









Made to Measure

Glazed Doors Available

Angled Doors Available

Made in Britain















Oslo

Scoop

Shaker

Turin

Twinline

Verona

Our painted furniture doors open up a whole world of design possibilities, combining the flexibility of made-to-measure sizes with a choice of hundreds of paint colours creating the ultimate level of customisation. Painted doors are available made-to-measure with a choice of either 18 or 22m thickness. Each range is available with options for angled doors, glazed doors and a range of mouldings & accessories.








Colours

Colours can be specified from standard palettes such as British Standard & RAL or from the ranges of popular manufacturers, the choice is yours!





Vienna Willingdale

Winwick










A simple slab style available in over 100 décors ranging from funky glosses to tactile wood grains and everything in between, Aspects caters for even the most discerning of tastes.





Aspects Signature comprises high-end textured décors and woodgrain materials creating a luxurious and premium range.

Create beautiful bedrooms or just give a new lease of life to any room in the home.









Made to Measure

Choice of over 100 Decors

Mix & Match

Made in Britain























Aspects Shades incorporates premium high gloss door components. Finished with acrylic, these door components not only boast a supreme gloss level but also superior levels of scratch resistance. The pre-eminent choice, high gloss furniture doors do not get any better than this.

### Edging Options

Magnolia -

Acrylic Gloss





White -

Acrylic Gloss

Violet /

Aubergine -

Acrylic Gloss

Mirror & Magnolia available with matching edging only. All other colours available in matching or 3D glass effect edging.

Mirror -

Acrylic Gloss\*

\* Please note that although Acrylic Mirror has very close mirror qualities it is not real glass, therefore in certain situations it may not display the true reflection of a glass mirror. It is however a great substitute where concerns over breakages may occur.









Made to Measure

Choice of over 100 Decors

Mix & Match

Made in Britain







Snow White -

Mirror Gloss

Viola -

Mirror Gloss





Aspects Reflections incorporates a wealth of bold and unique gloss décors. Give any room a contemporary look and spacious feel with a selection from our wide range of exceptionally high gloss finishes. Creating a premium and luxurious finish has never been so easily achievable.









Made to Measure

Choice of over 100 Decors

Mix & Match

Made in Britain

















Black -

Gloss





Chilli Red -PerfectSense Gloss



Macassar -PerfectSense Gloss



PerfectSense

Gloss

PerfectSense Gloss



Aspects PerfectSense Gloss is an ultra gloss surface that makes a bold statement of luxury. With the ability to reflect light, it can help make spaces feel brighter and bigger.

A smooth and flawless surface which results in a new level of reflection that allows you to create the kind of high-end look that was previously only achievable by using glass or acrylic. A high-end look must not fade, so we've added a unique UV coating that is both hard wearing and protective, to ensure PerfectSense Gloss shines longer. Previously, a high class, high gloss finish meant high costs and even higher maintenance. With PerfectSense Gloss that stops. It is now time to think beyond what was once impossible.





Made to Measure



Choice of over 100 Decors



Mix & Match



Made in Britain







Black -PerfectSense Matt



Cashmere -PerfectSense Matt



Dust Grey -

PerfectSense

Matt

Crema -PerfectSense Matt



Light Grey -PerfectSense Matt



Stone Grey -PerfectSense Matt

White -PerfectSense Matt



#### Matt

In the manic pace of modern day living, a sense of calmness has become something we increasingly associate with exclusivity. Aspects PerfectSense Matt is the epitome of this. Available in a number of muted tones it allows the simplicity of form to speak for itself and to create an understated, high value feel.

The velvet matt surface of PerfectSense is the complete opposite to more familiar high gloss surfaces and has been developed to meet the growing demand for high-quality, soft-look finishes that are starting to appear in the home. Available in a range of neutral colours, the special No-Fingerprint finish prevents smudges and smears appearing on even the most tactile of areas, such as handleless doors.



No-Fingerprint finish



Made to Measure



Choice of over 100 Decors



Mix & Match



Made in Britain




#### Available in:

## <u>aspects</u>

#### **Standard**



Aspects Impressions includes a wide variety of woodgrain and grained paint effect décors. Create a beautiful living space with a premium look and feel without the need for a huge budget. The Impressions collection is the shrewd choice for a high quality finish.











Made to Measure

Choice of over 100 Decors

Mix & Match

Made in Britain













Featuring a superior quality track and frame system in combination with an unrivalled choice of panel options, Glide doors are the ultimate when it comes to sliding doors.



#### Countless Décors, Infinite Combinations

With the Glide sliding door range incorporating a huge number of décors, 3 frames colour options, 3 frame profiles & multiple door panel configurations, the possibilities are endless.



#### High Quality Materials & Build

All components used to produce Glide sliding doors are of the highest quality and made of aluminium rather than steel, resulting in a high-end sliding furniture door system. The integrated soft close on all Glide doors gives that final touch of luxury.





#### Key Features:

- Made-to-measure
- Over 200 décors across 6 materials
- High quality aluminium frames & tracks in a choice of 3 colours
- Choice of 3 frame profiles
- Multiple door panelling options
- Integrated soft close on every door
- Glide doors can be printed with any image creating a truly unique set of doors


#### Panel Configurations Include:



Triple Panel








Single Panel With 3 Cross Strips





#### Over 200 Décors to choose from:

Glass



Any Aspects Décor, Including...













Confort Penelope Corteccia Spigato Dark Lady Tranché Dark Sherwood French Grey Azimut

See pages 79 - 119 for the complete range

#### Any Aspire Décor, Including...



Anthracite Sparkle Black Washed Oak Black



Gloss Red Cappuccino

See pages 6 - 7 for the complete range








































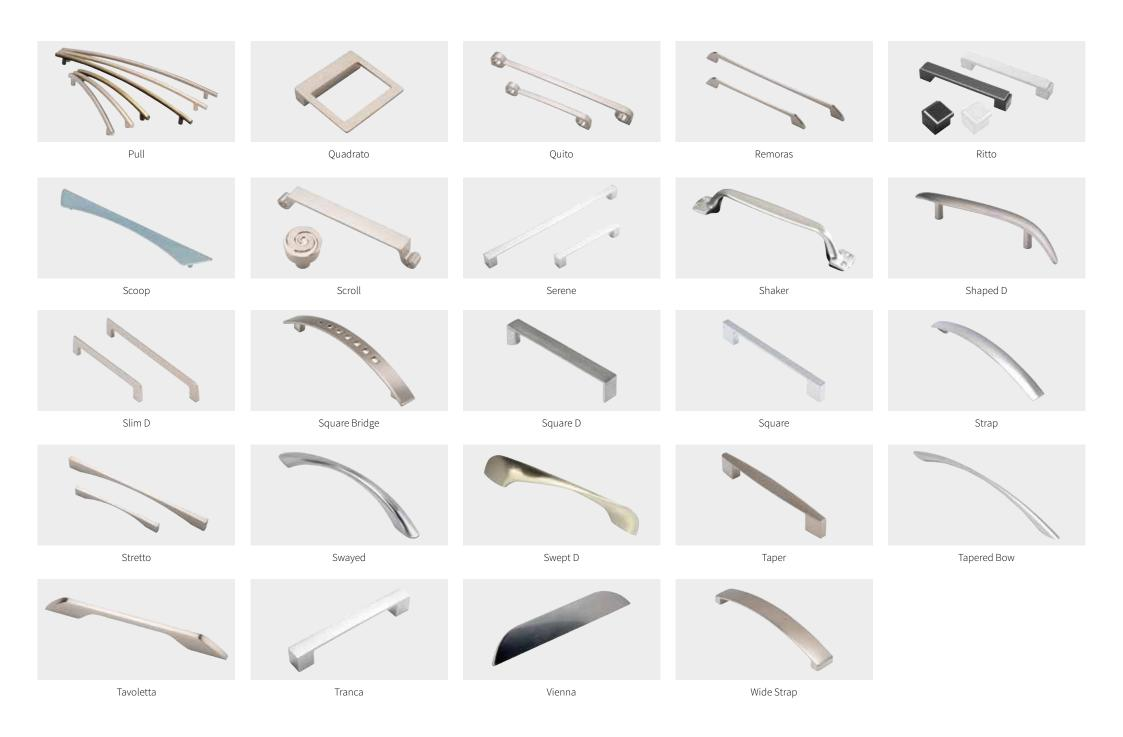


# a unique choice


A bedroom is much more than just doors and drawer fronts. Our range of essential accessories includes all the things you need to make yours really stand out from the crowd.


## **Handles - Contemporary**





## **Handles - Traditional**





Windsor

## **Bar & Bow**



## **Knobs**

## Standard



Antique Pewter



Brass



Brushed Nickel Knob 30mm



Brushed Nickel Knob 35mm



Ceramic



Chrome



Clear and Polished Brass



Iron Knob 32mm



Square Aluminium

## Junior




Butterfly



Fish



Flower



Heart



Ship



Shirt



Shorts



Star

#### **Drawers**

#### Antaro

The Tandembox drawer system has been impressing users for many years. Blum Tandembox Antaro is the latest version, a new programme line with new design options. Tandembox Antaro has a clear style and all components are colour-coordinated. Minimalist design meets proven technology. That is Tandembox Antaro.











#### **Drawers**

#### Beech Drawers

Drawers with a feather-light glide, our Beech finished drawers open up numerous design opportunities in bedrooms – be it a walk-in dressing room or a classic wardrobe. Full extension gives you full access to the very back of drawers.















## Lighting

#### Wardrobe

We offer a comprehensive range of lighting that is guaranteed to enhance any design. Most of our lights feature energy efficient LED lamps meaning cheaper running costs and extremely long lamp life. The full range includes innovative touches such as remote control, colour changing options, rechargeable batteries so no wiring is needed and sensors ensuring lights only work when required.







Operio







Operio Mini





Incline

Inca



Elara



Alto

## Lighting

## Reading



Flecto






Opus Tactus

## Lighting

Strip



Duoflex



RGB Colour Changing

## **Storage Solutions**

#### Elite

Elite is the premium range of bedroom wirework; Italian design, super smooth runners and integrated soft close all come together to create a range that is guaranteed to add the wow factor to any bedroom.















## **Storage Solutions**

#### Dream

Italian inspired design makes the Dream range of bedroom wirework ideal for optimising the storage possibilities in your new bedroom.















## **Further Applications**

As well as kitchens and bedrooms our furniture is suitable for practically any interior application, allowing you to create a coordinated and bespoke solution for any area. Speak to your retailer for more information of how our products can be used throughout your space.

- Bathrooms
- Libraries
- Offices

Garages

- Living Spaces
- Play Rooms

- Home Entertainment
- Loft Conversions
- Studies

#### Bathroom













Living Areas













#### Home Entertainment













Play Rooms



Home Office



Garage

